

Site Waste Management Reporting Pack

Scene 2 Ltd - - March 2023
26 Horsecroft Road
Harlow
Essex
CM19 5BH

In Partnership With







Project Summary

Project Month: March 2023

Project Name: Scene 2 Ltd -

Project Number: Head Office

Project Address 26 Horsecroft Road

Harlow Essex

CM19 5BH

Project Floor Area (m2): 1626

Key Waste Management Statistics

Total Waste Generated This Month: 1.12 Tonnes (0.07 per 100m2)

0.112 Tonnes (0.01 per 100m2) were Mixed Municipal Waste 20-03-01

0.112 Tonnes (0.01 per 100m2) were Plastic 17-02-03

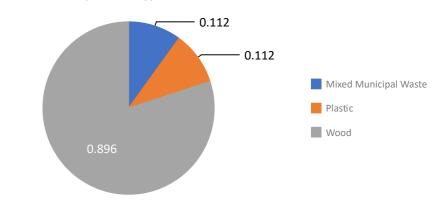
0.896 Tonnes (0.06 per 100m2) were Wood 17-02-01

80% of waste was recycled this month

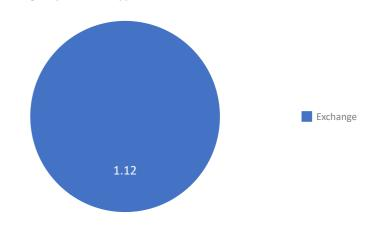
20% of waste was reused (Energy from waste) this month

0% of waste was sent to landfill this month

March 2023 Waste by Waste Type (Tonnes)



March 2023 Tonnage by Service Type (Tonnes)







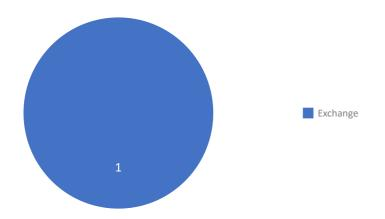
Project Key Waste Management Statistics

Project Waste Generated in Total: 1.12 Tonnes (0.07per 100m2)

80% of waste was recycled from this project 20% of waste was reused (Energy from waste) from this project 0% of waste was sent to landfill from this project



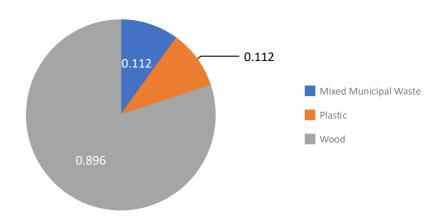
Total Number of Each Service



Total Site Waste by Waste Type (Tonnes)



Total Site Waste by Waste Type (Tonnes)





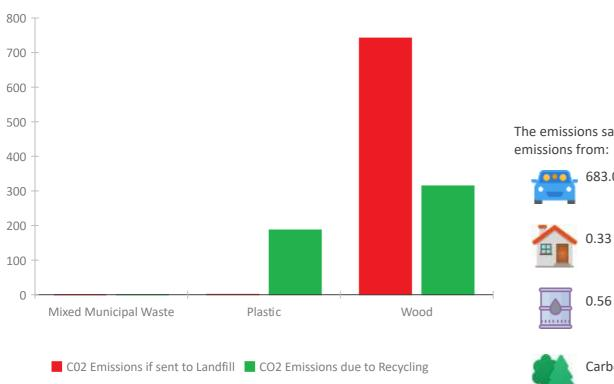


Scene 2 Ltd - Services provided in March 2023

Date	Service	Container	EWC Name	EWC	Tonnes
16/03/2023	Exchange	12 Cubic Yard	Wood	17-02-01	0.896
16/03/2023	Exchange	12 Cubic Yard	Plastic	17-02-03	0.112
16/03/2023	Exchange	12 Cubic Yard	Mixed Municipal Waste	20-03-01	0.112



Amount of CO2 Saved by Recycling



The emissions saved (241.36Kg Eq) are equivalent to the greenhouse gas

683.05 Miles per year driven by an average passenger car

0.33 Homes electricity for the period of a year

0.56 Barrels of oil consumed.



Carbon removed by 0.2 acres of forests in one year

32.48%

of carbon emissions were reduced due to waste being recycled in March 2023